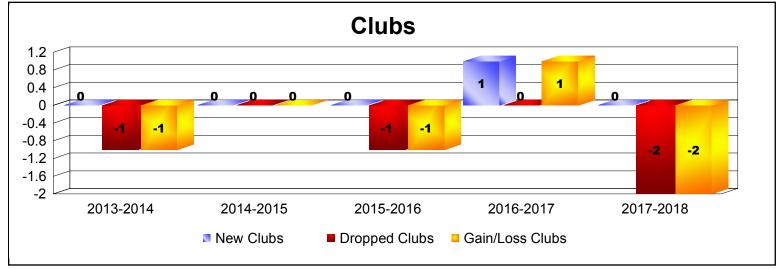
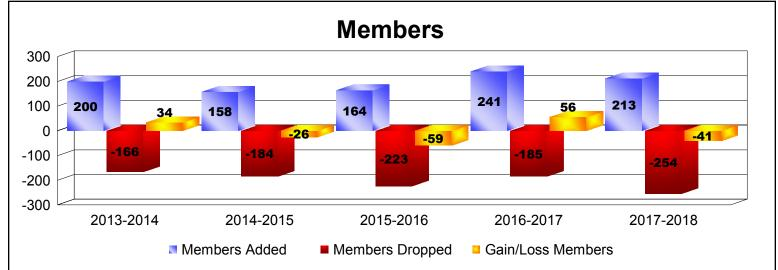
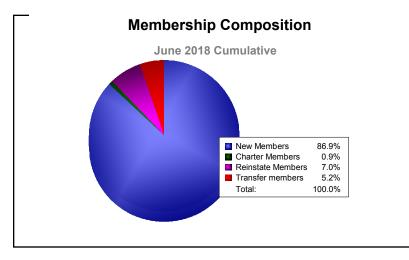
District 33 K

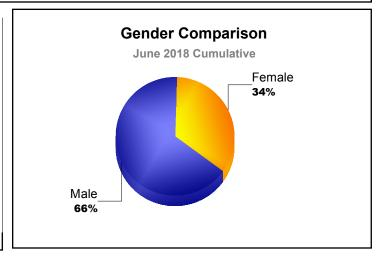
As of June 2018 Cumulative

Year	New Clubs	Dropped Clubs	Gain/ Loss Clubs	New Members	Charter Members	Reinstate Members	Transfer Members	Total Member Added	Total Members Dropped	Gain/ Loss Members
2013-2014	0	-1	-1	182	1	13	4	200	-166	34
2014-2015	0	0	0	151	0	4	3	158	-184	-26
2015-2016	0	-1	-1	151	0	5	8	164	-223	-59
2016-2017	1	0	1	196	22	11	12	241	-185	56
2017-2018	0	-2	-2	185	2	15	11	213	-254	-41
Average	0	-1	-1	173	5	10	8	195	-202	-7









MBR0065 Page 1 of 1 8/27/2018 9:21:32AM